



Standard Traffic Signs | MUTCD Compliant

We carry traffic signs in all shapes, sizes and styles. Many of our traffic signs are MUTCD and DOT compliant and feature reflective sheeting. All of our signs are made from rust free aluminum that won't chip or crack. An antigraffiti protective overlay is available. Please contact us if you need a sign style that is not shown below.



^{+1.916.394.9884} Worldwide

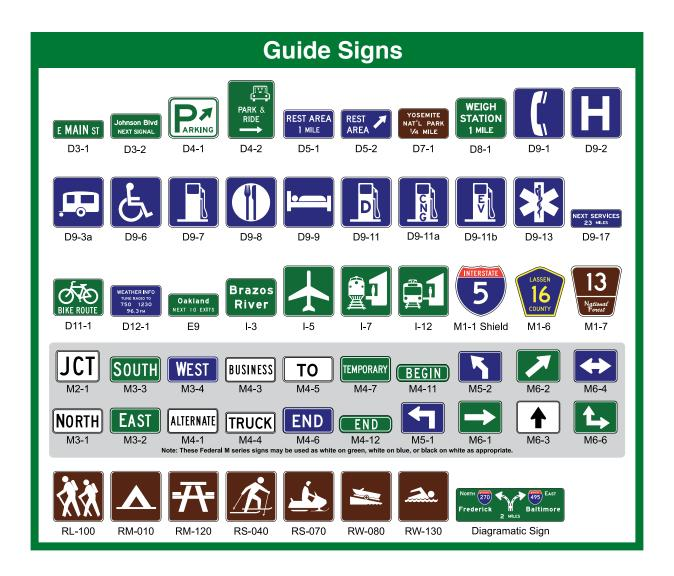






Temporary Traffic Controls END Ø ₹ DETOUR **EXIT EXIT** ROAD WORK END ROAD WORK PILOT CAR FOLLOW ME |DETOUR OPEN **CLOSED DETOUR** WORK ZONE G20-2 E5-2 E5-2a G20-1 G20-5aP M4-8 G20-4 M4-8a M4-9a M4-10 RAMP CLOSED END D0 WORK NOT ZONE ROAD SIDEWALK CLOSED ROAD CLOSED 10 MILES AHEAD LOCAL TRAFFIC ONLY ROAD CLOSED TO THRU TRAFFIC BRIDGE CLOSED SPEED LIMIT **PASS** CLOSED R2-12 R4-1 R9-11a R11-2 R11-3a R11-4 W1-4 R11-2 W1-6 (Alternates) BE PREPARED TO STOP 25 MPH SPEED ZONE AHEAD TRUCK LOOSE 55 SHOULDER CROSSING GRAVEL W1-8 W3-3 W3-4 W3-5 W3-5a W4-1 W4-2 W8-6 W8-7 W8-9 NO CENTER ROAD WORK AHEAD RAMP WORK ROAD CLOSED AHEAD NO PASSING DETOUR 500 12-6 STRIPE AHEAD **FEET** W9-3 W8-12 W12-1 W12-2 W14-3 W16-2 W20-1 W20-1 W20-2 W20-3 (Alternate) ROAD RAME ONE LANE ROAD AHEAD RIGHT LANE FRESH CLOSED WORKERS SHOULDER OIL AHEAD W21-3 W20-4 W20-5a W21-1 W21-1a W21-2 W21-5 W20-3 W20-5 W21-5b (Alternate) STOP SLOV UTILITY BLASTING **END** TURN OFF SURVE **BLASTING** CREW **SLOW TRAFFIC** AHEAI AHEAD ZONE AHFAD W21-6 W21-7 W22-1 W22-2 W22-3 W23-1 Paddle Paddle





Custom Traffic Signs

Looking for a custom traffic sign? We can put your message on any sign. Please call for details.